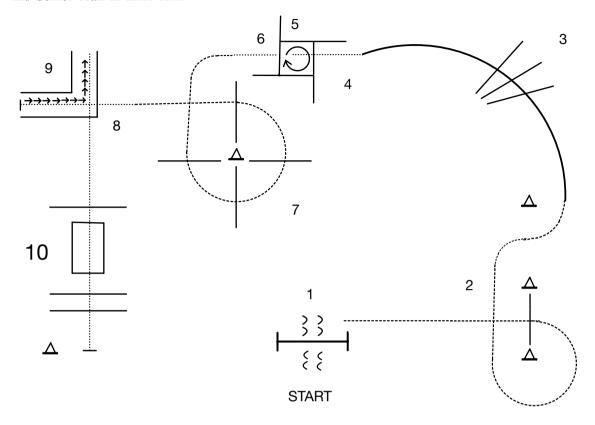
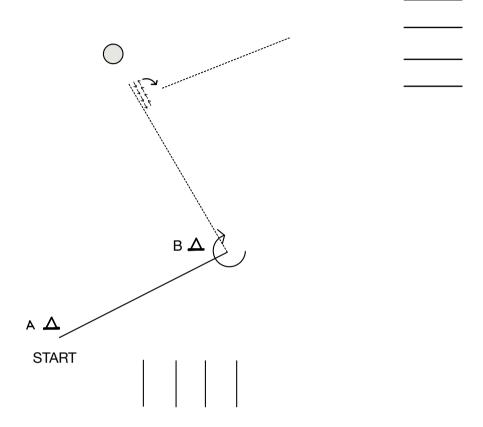
Int/ Senior Trail/In-hand Trail



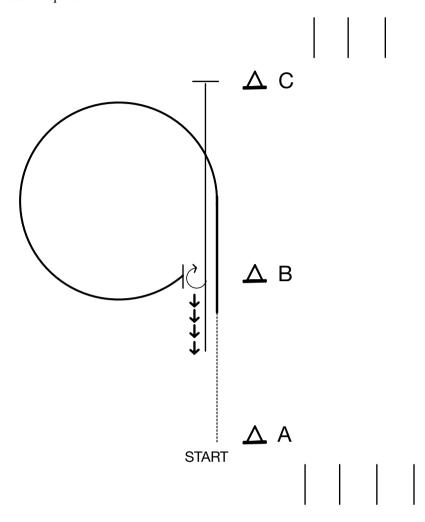
- 1. Open and close gate, right hand push.
- 2. Jog over pole and through serpentine.
- 3. Lope over poles on the left lead. (in hand jog)
- 4. Transition to the walk and walk into box.
- 5. Halt and complete a 360 degree turn to the right.
- 6. Walk out of box.
- 7. Trot over spoke.
- 8. Transition to the walk and walk into "L".
- 9. Back through "L" and walk out.
- 10. Walk over poles and bridge, halt to be excused.

Intermediate Showmanship



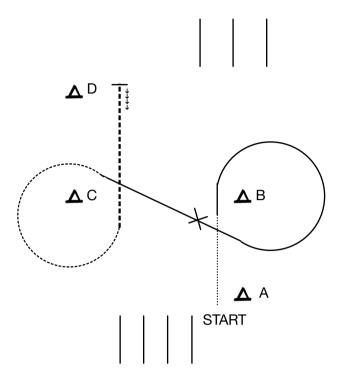
- 1. Be ready at the cone A.
- 2. Trot past cone B and stop.
- 3. Perform a 270 degree right haunch turn.
- 4. Walk to judge.
- 5. Stop and set up for inspection.
- 6. After inspection, back 5 steps.
- 7. Then perform a 90 degree right haunch turn.
- 8. Walk to new line.

Intermediate Western Equitation



- 1. Be ready at cone A
- 2. Jog from cone A to B
- 3. At cone B, transition to the left lead lope and circle to the left as shown.
- 4. Stop facing cone B.5. Turn 270 degrees to the right and back 4 steps
- 6. Transition to the right lead lope and continue straight to cone C.
- 7. At C halt and wait to be excused.

Intermediate English Equitation



- 1. Be ready at cone A.
- 2. Perform a sitting trot to cone B.
- 3. Transition to the right lead canter around cone B.
- 4. Change leads and continue straight.
- 5. When even with cone C, transition to the posting trot on the right diagonal in a circle.
- 6. When even with cone C, extend the trot, halt and back an horse length.
- 7. Wait to be excused and start a new line.